

Survey Results: Employee Satisfaction

Survey Info - This survey was sent on behalf of the City of Novi to the FlashVote community for Novi Employees, MI.

These FlashVote results are shared with local officials

180

Participants since survey started on Dec 7, 2023 3:21pm EST

Margin of error: ± 7%


Applied Filter:

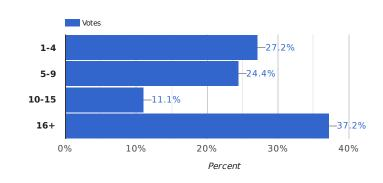
All Responses

Participants for filter:

180

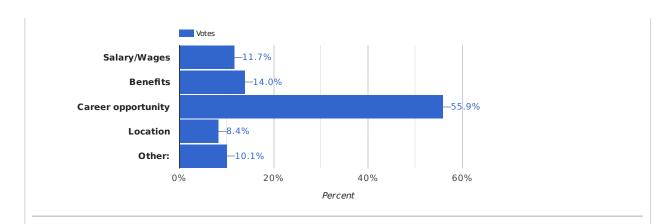
Q1 How many years have you worked for the City of Novi?
(180 responses)





Q2 What is the main reason you took the job you have here?
(179 responses)

| Options | Votes (179) |
|--------------------|--------------------|
| Salary/Wages | 11.7% (21) |
| Benefits | 14.0% (25) |
| Career opportunity | 55.9% (100) |
| Location | 8.4% (15) |
| Other: | 10.1% (18) |

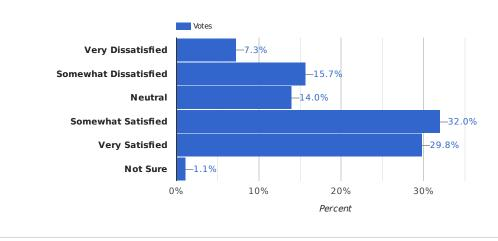


hired novi city field stability pay opportunity fallen shifts time used initial four better behind hour better behind hour benefit 12 grew factors application policing work tier top contributed wanted salary package suggested stability pay opportunity field stability pay opportunity fallen shifts time used initial four grew factors

Q3 How would you rate your overall satisfaction at work?

(178 responses)


| Options | Votes (178) |
|-----------------------|--------------------|
| Very Dissatisfied | 7.3% (13) |
| Somewhat Dissatisfied | 15.7% (28) |
| Neutral | 14.0% (25) |
| Somewhat Satisfied | 32.0% (57) |
| Very Satisfied | 29.8% (53) |
| Not Sure | 1.1% (2) |

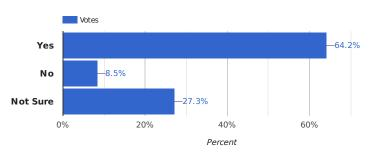


Q4 If you answered anything other than "Very Satisfied", please provide a reason for your response.







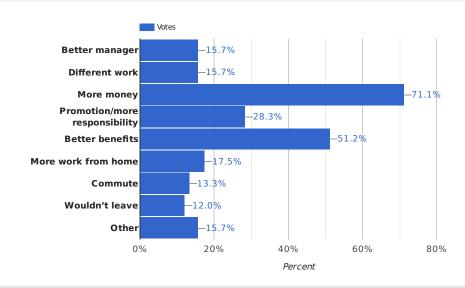


Q6 If you were to leave your job tomorrow, why would you leave? (You can choose up to THREE, if any)

(166 responses)

| Options | Votes (166) |
|----------------|--------------------|
| Better manager | 15.7% (26) |
| Different work | 15.7% (26) |
| More money | 71.1% (118) |

| Options | Votes (166) |
|-------------------------------|--------------------|
| Promotion/more responsibility | 28.3% (47) |
| Better benefits | 51.2% (85) |
| More work from home | 17.5% (29) |
| Commute | 13.3% (22) |
| Wouldn't leave | 12.0% (20) |
| Other | 15.7% (26) |

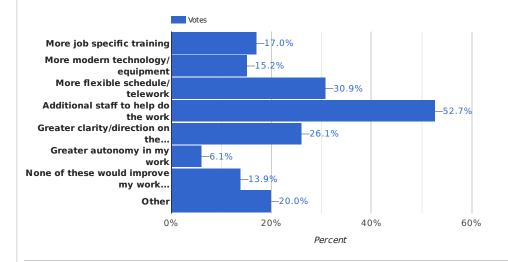


looking state values says actually respect bosses enough employee levels obtain mean close best cops city betterstaffing hretirement work scared manger care benefits plent administration administration

Q7 Besides pay and benefits, which of the following would improve your work satisfaction the most? (You can choose up to THREE, if any)

(165 responses)

| Options | Votes (165) |
|--|--------------------|
| More job specific training | 17.0% (28) |
| More modern technology/equipment | 15.2% (25) |
| More flexible schedule/telework | 30.9% (51) |
| Additional staff to help do the work | 52.7% (87) |
| Greater clarity/direction on the City's goals | 26.1% (43) |
| Greater autonomy in my work | 6.1% (10) |
| None of these would improve my work satisfaction | 13.9% (23) |
| Other | 20.0% (33) |



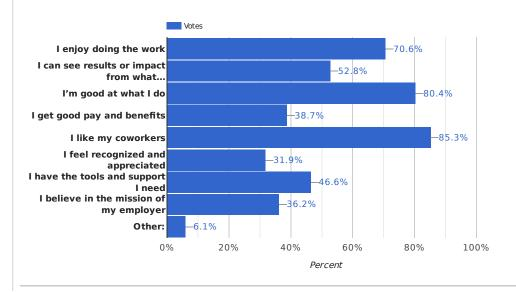


Q8 What 3 to 5 words best describe our current work culture?
(114 responses)



Q9 Which of the following are TRUE for your job at the City of Novi? (Choose all that apply) (163 responses)

| Options | Votes (163) |
|--|--------------------|
| I enjoy doing the work | 70.6% (115) |
| I can see results or impact from what I do | 52.8% (86) |
| I'm good at what I do | 80.4% (131) |
| I get good pay and benefits | 38.7% (63) |
| I like my coworkers | 85.3% (139) |
| I feel recognized and appreciated | 31.9% (52) |
| I have the tools and support I need | 46.6% (76) |
| I believe in the mission of my employer | 36.2% (59) |
| Other: | 6.1% (10) |





Q10 If you could change anything to improve our organization, what would you change? (120 responses)

```
higher better department manager administration police hire pay city need increase way like pay city need increase people staff change employee time come quality great office wage best hr position work benefit less stay help make staffed improve current
```